


# Leading the Industry in **Solar Microinverter Technology**

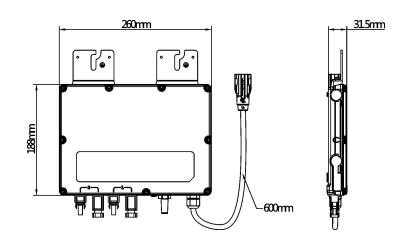


## **YC600**

### Microinverter

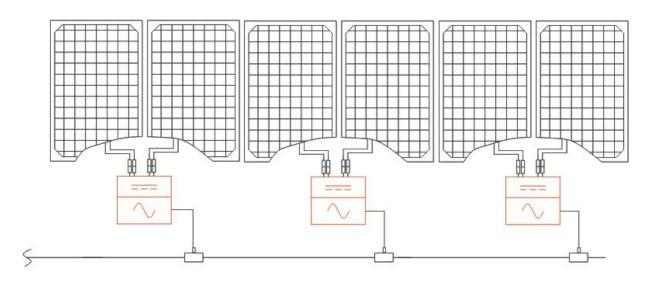
- Single unit connects two modules
- 2 input channels with independent MPPT and monitoring function
- Peak output power up to 600VA
- Auto disconnection device integrated
- Adjustable output power factor

#### **DIMENSIONS**



Our flagship new range of Grid-tied microinverters with Reactive Power Control (RPC) features includes the new YC600. The APsystems YC600 is a grid-tied microinverter with intelligent networking and advanced monitoring systems to ensure maximum efficiency. High efficiency, high reliability of the YC600 with 2 independent MPPT inputs, Peak AC output power reaching 600VA. Half the inverters and half the installation means real cost savings for residential and commercial customers.

#### WIRING SCHEMATIC



## **YC600 Microinverter Datasheet**

Region	APAC
Model	YC600
Input Data (DC)	1000
Recommended PV Module Power(STC)Range	250Wp-375Wp
MPPT Voltage Range	22V-48V
Operation Voltage Range	16V-55V
Maximum Input Voltage	60V
Startup Voltage	20V
Maximum Input Current	12A×2
Output Data (AC)	IZM^Z
Maximum Continuous Output Power	550VA
Peak Output Power	600VA
Nominal Output Voltage/Range	230V/240V /200V-270V
Adjustable Output Voltage Range	149V-278V
Nominal Output Current	2.39A/2.29A
Maximum Units per Branch Maximum Output Fault Current	8 (16PV modules) 18A
Inrush Current	54.8A
Maximum Output Overcurrent Protection	6.3A
Nominal Output Frequency/Range	50Hz/47.5Hz-50.5Hz
Adjustable Output Frequency Range	45.1Hz-54.9Hz
Power Factor(Adjustable)	0.8 leading0.8 lagging
Total Harmonic Distortion	<3%
Efficiency	05.70/
Peak Efficiency	96.7%
CEC Efficiency	96.5%
Nominal MPPT Efficiency	99.5%
Night Power Consumption	20mW
Mechanical Data	40°C to .CE°C
Operating Ambient Temperature Range	-40°C to +65°C
Storage Temperature Range	-40°C to +85°C
Dimensions (W x H x D)	260mm × 188mm × 31.5mm
Weight	2.6kg
AC BUS Maximum Current	20A
Enclosure Environmental Rating	Outdoor - IP67
Overvoltage Category	III
Wet Locations Classification	For Wet Locations
Pollution Degree Classification	Internal-PD2, Outside-PD3
Cooling	Natural Convection - No Fans
Overvoltage Category	OVC II For PV Input Circuit, OVC III For Mains Circuit
Features	
DRM	Yes
Communication	Wireless
Transformer Design	High Frequency Transformers, Galvanically Isolated
Monitoring	Via EMA Software
Certificate&Compliance	
Safety And EMC Compliance	IEC62109-1/-2 ;EN61000-6-1/-2/-3/-4
Grid Connection Compliance	AS/NZS 4777.2:2015

Specifications subject to change without notice - please ensure you are using the most recent update found at www.APsystems.com YC600 must be installed in conjunction with ECU-C or ECU-R in order to comply with AS/NZS 4777.2:2015

Suite 502, 8 Help Street, Chatswood NSW 2067 Australia | 61 (0)2-8034-6587 | APsystems.com